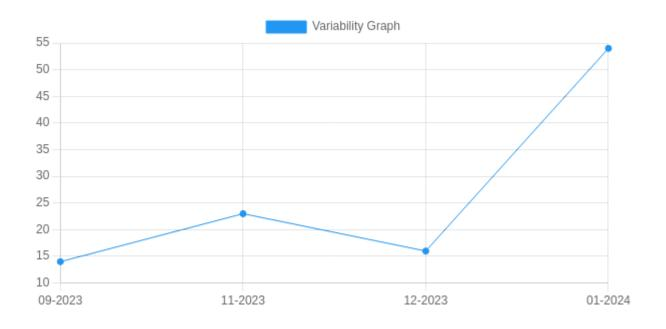


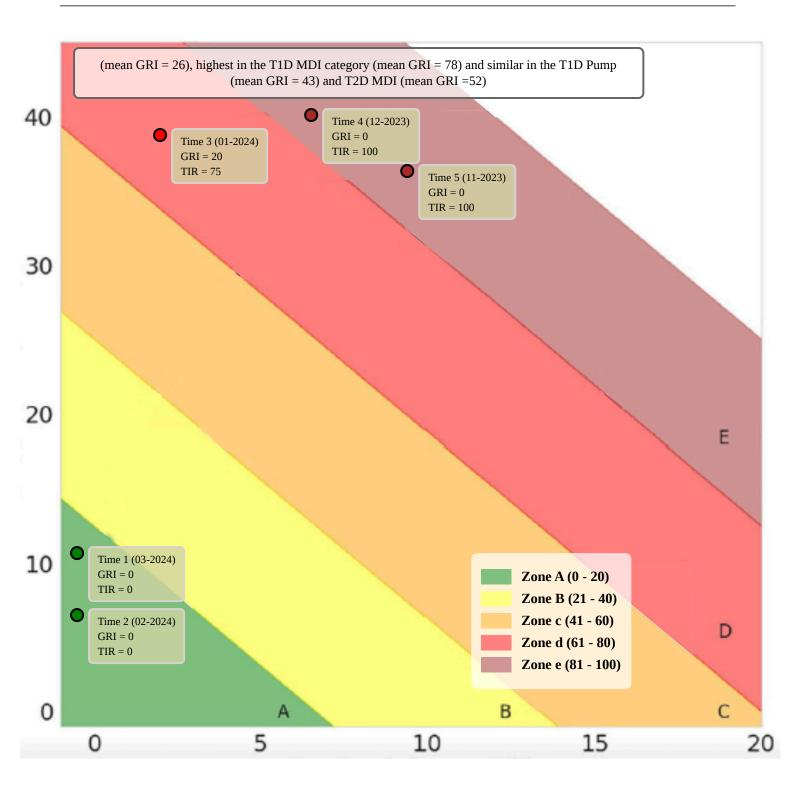


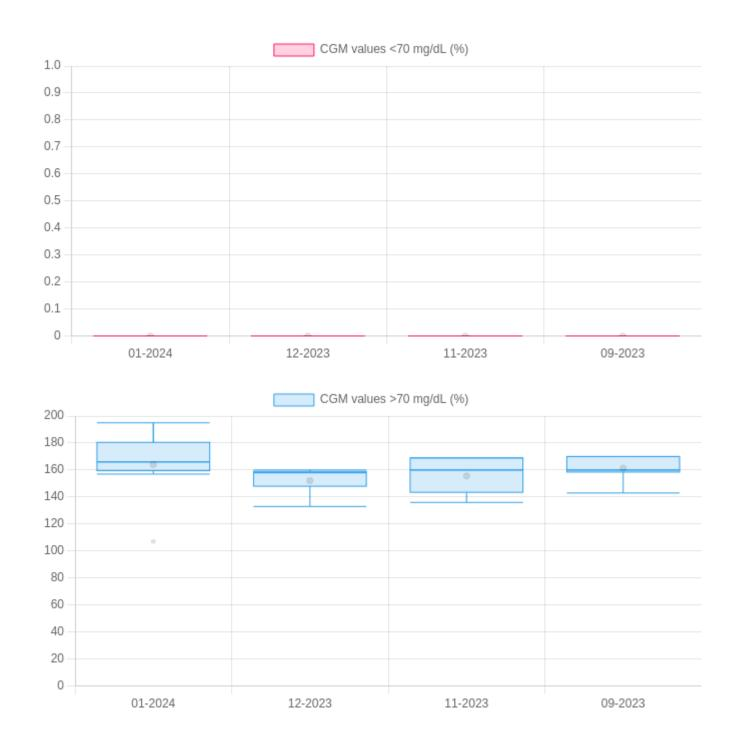
## 40 Mitchell Ave, Binghamton, NY 13903 Phone:(607) 723-1676

Patient Name: Aaron AlweisMRN #: 48Birth Year:Height:Weight:Hypertension:


GLUCOSE STATISTICS AND TARGETS		TIME IN RANGES	
Jan 6, 2024 - Jan 19, 2024	13 days		
% Time CGM is Active	0.11%	0 %	Very High(>250 mg/dL)
Glucose Ranges	Target (% of readings (TimeDay))		
Target Range 70-180 mg/dL	Greater than 75% (0h 15min)	25 %	High (180-250 mg/dL)
Below 70 mg/dL	Less than 0% (0h 0min)		
Below 54 mg/dL	Less than 0% (0h 0min)		
Above 180 mg/dL	Less than 25% (0h 5min)		
Above 250 mg/dL	Less than 0% (0h 0min)		
Each 5% incraese in time in range (70-1	80 mg/dL) is clinically benificial	75 %	Target Range (70-179 mg/dL)
Average Glucose	158 mg/dL		
Glucose Management Indicator (GM)	7.09%		
Average Variability	49.5%		
		0 %	Low (54-69 mg/dL)
		0 %	Very Low (<54 mg/dL)







## Daily Glucose Profile (11-20-2023)



**Terms & Conditions Accepted: YES** 

## Attention:

This electronic pdf file contain information intended for the exclusive use of the individual or entity.					